African American Population for Douglas Co.

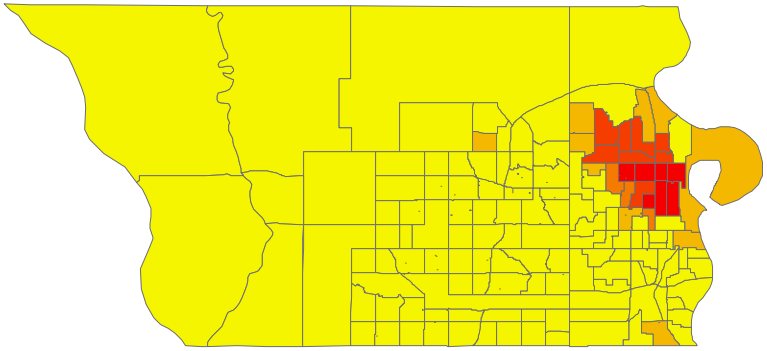

Equal Interval

Percent of total population

- 0% - 17.56%
- 17.57% - 35.13%
- 35.14% - 52.68%
- 52.69% - 70.23%
- 70.24% - 87.8%

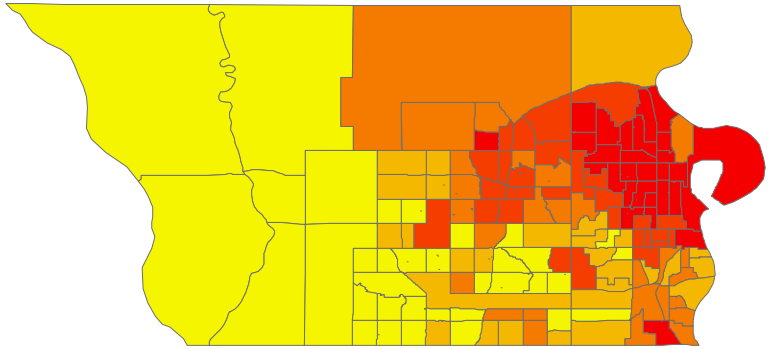

Quantile

Percent of total population

- 0% - 1.21%
- 1.22% - 2.22%
- 2.23% - 4.38%
- 4.39% - 17.96%
- 17.97% - 87.8%

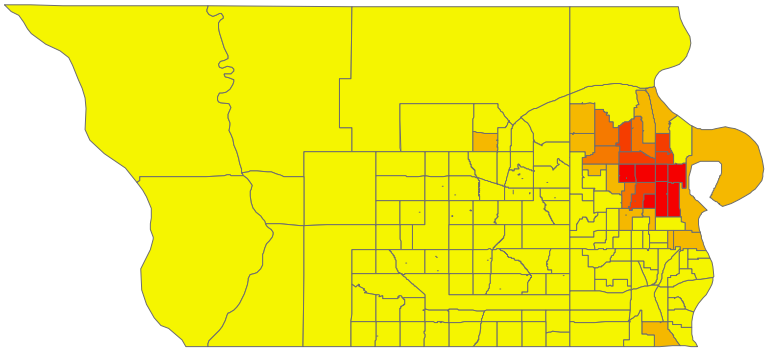

Natural Break

Percent of total population

- 0% - 15.16%
- 15.17% - 44.84%
- 44.85% - 62.11%
- 62.12% - 71.67%
- 71.68% - 87.8%

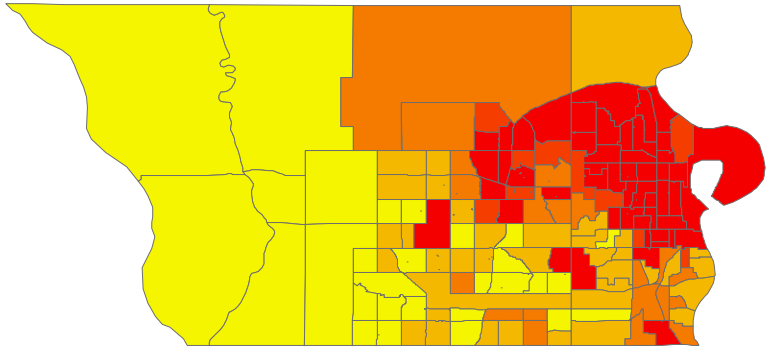

Standard Deviation

Percent of total population

- 0% - 1%
- 1.01% - 2.61%
- 2.62% - 4.02%
- 4.03% - 6.19%
- 6.2% - 87.8%